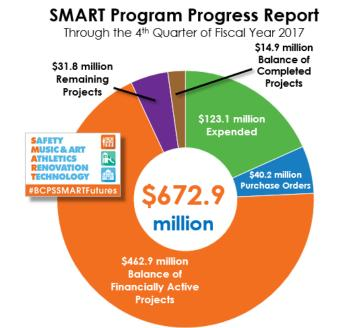
DISTRICT EDUCATIONAL FACILITIES PLAN

This District Educational Facilities Plan (DEFP-FY18), covers the five-year period beginning July 1, 2017 and ending June 30, 2022. This plan sustains funding for the SMART Program and other projects that were approved in the DEFP that was adopted on September 7, 2016. This plan includes updated Revenue Projections and \$22.3M in funding for District Priorities in FY18.

Revenues							
(in thousands)	Carryover FY 2017	FY 2018	FY 2019	FY 2020	FY 2021	FY 2022	Total
Revenue & Financing Source	Revenue & Financing Sources						
Millage	\$ 82,224	\$ 278,599	\$ 296,653	\$ 313,503	\$ 330,965	\$ 348,936	\$ 1,650,880
Local	104,237	30,121	14,155	11,155	10,410	17,155	187,233
General Obligation Bond	489,578	107,086	145,392				742,056
State	16,738	15,212	12,812	12,812	12,812	12,812	83,198
Federal	0	4,367	4,367	4,367	4,367	4,367	21,835
Total	\$ 692,777	\$ 435,385	\$ 473,379	\$ 341,837	\$ 358,554	\$ 383,270	\$ 2,685,202

Appropriations							
(in thousands)	Carryover FY 2017	FY 2018	FY 2019	FY 2020	FY 2021	FY 2022	Total
Appropriations							
COPs Debt Service	\$ 0	\$ 146,881	\$ 160,078	\$ 166,668	\$ 169,792	\$ 170,018	\$ 813,437
Equipment & Building Leases		17,119	14,513	11,430	11,442	16,796	71,300
Facilities / Capital Salaries		15,200	15,200	15,200	15,200	15,200	76,000
Quality Assurance		170	170	170	170	170	850
Maintenance	594	66,000	64,000	64,000	64,000	64,000	322,594
Facility Projects	22,750	7,300					30,050
SMART Program	537,874	138,688	178,882				855,444
SMART Program Reserve	71,042	658	18,354	59,839	69,807		219,700
Charter Schools - State PECC)	8,319	8,319	8,319	8,319	8,319	41,595
Charter Schools - Local Mill		12,711	13,863	16,211	19,824	24,067	86,676
District Priorities	38,446	22,339					60,785
Unallocated (FY19 - FY22)	22,071					84,700	106,771
Sub-Total	\$ 692,777	\$ 435,385	\$ 473,379	\$ 341,837	\$ 358,554	\$ 383,270	\$ 2,685,202



The School Board of Broward County, Florida

Robin Bartleman Heather P. Brinkworth Abby M. Freedman Patricia Good Donna P. Korn Laurie Rich Levinson Ann Murray Dr. Rosalind Osgood Nora Rupert

Robert W. Runcie, Superintendent of Schools



The School Board of Broward County, Florida, prohibits any policy or procedure which results in discrimination on the basis of age, color, disability, gender identity, gender expression, national origin, marital status, race, religion, sex or sexual orientation. Individuals who wish to file a discrimination and/or harassment complaint may call the Director, Equal Educational Opportunities/ADA Compliance Department at 754-321-2150 or Teletype Machine (TTY) 754-321-2158.

Individuals with disabilities requesting accommodations under the Americans with Disabilities Act Amendments Act of 2008, (ADAAA) may call Equal Educational Opportunities/ADA Compliance Department at 754-321-2150 or Teletype Machine (TTY) 754-321-2158.





2017-18 Citizens' Guide to the District Budget

600 Southeast Third Avenue Fort Lauderdale, FL 33301

browardschools.com

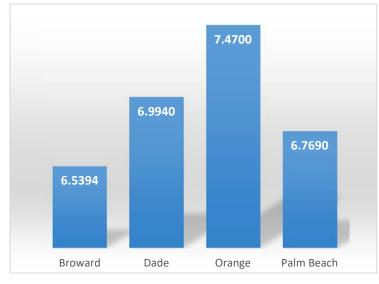
Prepared as of October 20, 2017

Educating Today's Students to Succeed in Tomorrow's World

2017-18 ADOPTED BUDGET

FY 2017-18 Budget				
General Fund	\$2,424,429,023			
Special Revenue	378,699,343			
Debt Service	191,251,208			
Capital Projects	1,128,162,410			
Internal Service	1,157,833			
Sub-Total	\$4,123,699,817			
Less: Internal Service	(1,157,833)			
Less: Transfers Out	(253,950,007)			
Grand Total	\$3,868,591,977			

2017-18 MILLAGE RATES



BROWARD SCHOOLS - MILLAGE TABLE

	2016-17	2017-18	Change
Non-Voted Millage:			
Operating Millage	5.3360	4.9740	(6.78%)
Capital Millage	1.5000	1.5000	0.00%
Total Non-Voted Millage	6.8360	6.4740	(5.30%)
Voted Millage:			
GOB Debt Service	0.0703	0.0654	(6.97%)
Total Millage Levy	6.9063	6.5394	(5.31%)

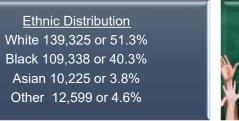
2017-18 ENROLLMENT

	District	Charters	Total
Pre-Kindergarten	5,939		5,939
Grade K-5	96,374	24,718	121,092
Grade 6-8	48,335	12,364	60,699
Grade 9-12	70,686	8,011	78,697
Centers	5,090		5,090
Total Enrollment	226,424	45,093	271,517

BCPS QUICK FACTS AS OF OCTOBER 20, 2017



Personnel Instructional Staff 15,084 Clerical, Support Staff 10,567 Administrators 1,488 Substitutes/Temporary 7,181



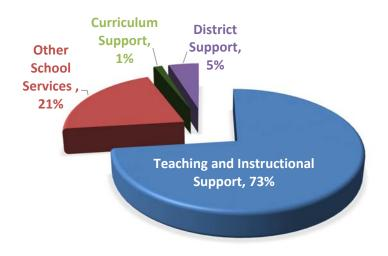


<u>Other Facts</u> # of District Schools 234 # of Charter Schools 93 Free and Reduced Lunch 66.83% # of Languages Spoken 191

Broward County Public Schools 600 SE 3rd Ave | Fort Lauderdale, FL 33301 754.321.0000 | www.browardschools.com

FUNDS UTILIZATION

Approximately 94% of the Operating Budget is designated for instruction and school level expenditures. The remaining percentage is designated for curriculum support and district-level expenditures.



A DECADE IN THE MAKING

	2007-08	2017-18		
FEFP \$ per student	\$7,128	\$7,290		
Total enrollment	258,905	271,517		
Charter School enrollment	17,122	45,093		
Total revenue (all funds)	\$5.2 billion	\$3.9 billion		
Total millage	7.6484	6.5394		
Graduation rate *	69.7%	78.7%		
* 2015 16 is the most recent graduation rate quallable				

* 2015-16 is the most recent graduation rate available

SEND YOUR SALES TAX TO SCHOOLS

Since the Florida Legislature approved the Send Your Sales Tax to Schools law in 2006, the District has collected \$824,115 from Broward County businesses' sales tax collections. These funds have been utilized to integrate technology into the learning environment in classrooms and media centers.

DEBATE PROGRAM

The Debate Initiative was implemented in the 2012-13 school year with 15 high schools. Debate programs are now active at every high school, every middle school, and are expanding to all elementary schools and centers. The funding for this initiative in 2017-18 is \$490,236.